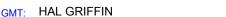


MONTHLY MEMBERSHIP PROGRESS REPORT

District 2 S5

Results as of: 8/31/2016

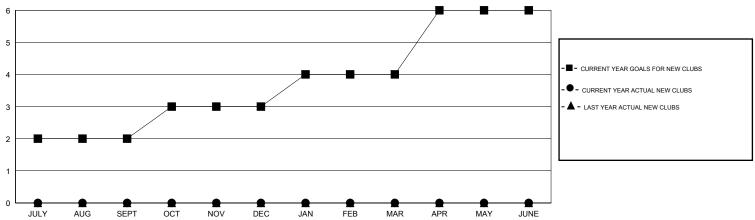


LOCATION TEXAS

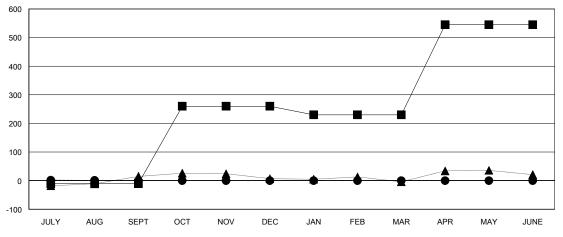
 $\mathsf{GMT}\;\mathsf{CA}\;1$

Clubs					Members				
RESULTS FOR 2016-2017					RESULTS FOR 2016-2017				
QUARTER	NEW CLUB GOAL	NEW CLUBS	DROPPED CLUBS	NET GAIN/LOSS	QUARTER	NEW MEMBER GOAL	CHARTER AND NEW MEMBERS ADDED	DROPPED MEMBERS	NET GAIN/LOSS
JULY/AUG/SEPT	2 1	0	0	0	JULY/AUG/SEPT	-10 270	46 0	45 0	1 0
OCT/NOV/DEC JAN/FEB/MAR APR/MAY/JUNE	1 2	0	0	0	OCT/NOV/DEC JAN/FEB/MAR APR/MAY/JUNE	-30 315	0	0	0

GOALS AND ACTUAL NEW CLUBS CUMULATIVE



GOALS AND ACTUAL MEMBERS CUMULATIVE



-■-	CURRENT YEAR GOALS FOR NEW
MEMB	EDS.

- CURRENT YEAR ACTUAL MEMBERS

- ▲ - LAST YEAR ACTUAL MEMBERS

DROPPED CLUBS: 0	
DROPPED MEMBERS	
DECEASED	5
CLUB CANCELLED	0
OTHER	40
TOTAL	45

22 CLUBS OF 59 ADDED 1 OR MORE NEW MEMBERS	GENDER DISTRIBU MALE FEMALE	TION 1,487 (65.71%) 776 (34.29%)	
CLICK HERE FOR HEALTH ASSESSMENT DATA	FAMILY UNIT MEMBERS		349

HEAD OF HOUSEHOLD

NON-HEAD OF HOUSEHOLD

173

176